Routing in Datacenters

Spring 2024 <u>cs168.io</u>

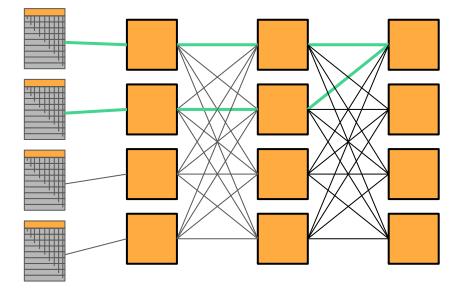
Rob Shakir

Thanks to Ankit Singla and Murphy McCauley for some of the material!

Recall

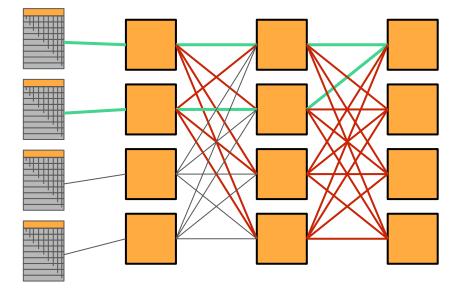
- Datacenter networks are single-organisation networks that are typically in a single location.
- Utilise meshy topologies (e.g., folded Clos) to be able to maximise bisection bandwidth.

Datacenter Topologies



Recall: previously, we assumed that a routing protocol will pick a <u>single path</u> between some source a destination.

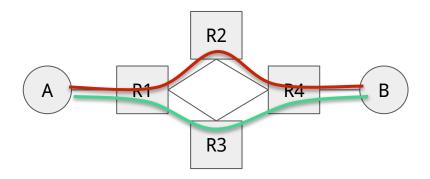
Datacenter Topologies



Picking only one path \rightarrow not using all of the capacity available, and assuming coordinated selection of paths.

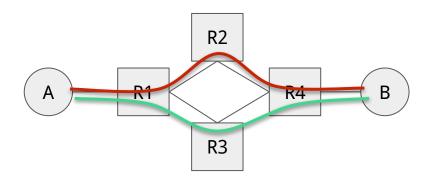
- We, ideally, want to be able to use multiple paths between two sources.
- Why?

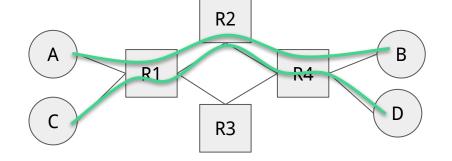
- We, ideally, want to be able to use multiple paths between two hosts.
- Why? Bandwidth.



 $A \rightarrow B$ bandwidth = link line rate Red path unused.

- We, ideally, want to be able to use multiple paths between two sources.
- Why? Bandwidth.





 $A \rightarrow B$ bandwidth = link line rate Red path unused.

 $A \rightarrow B + C \rightarrow D$ compete. < line rate available for $A \rightarrow B$

- Recall: previously, we assumed that we pick a <u>single path</u> between some source a destination when routing.
- We need to be able to use multiple paths within the network topology *where they are equal cost.*
- Equal Cost Multi-Path.
 - Select all the paths that are the same cost.
 - Load-balance packets across these links.

Questions?

- How do we choose how to load balance packets across different forwarding paths?
- We need $f(packet) \rightarrow link$.
 - *f(packet)* can run at each point that we need to load-balance traffic.

- What's a good *f*?
- Just round-robin send each packet to a different link.

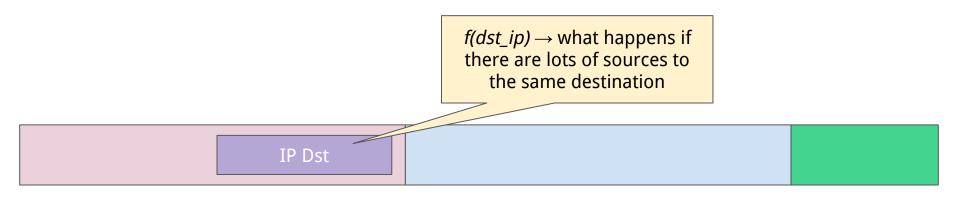


- What's a good *f*?
- Just round-robin send each packet to a different link.

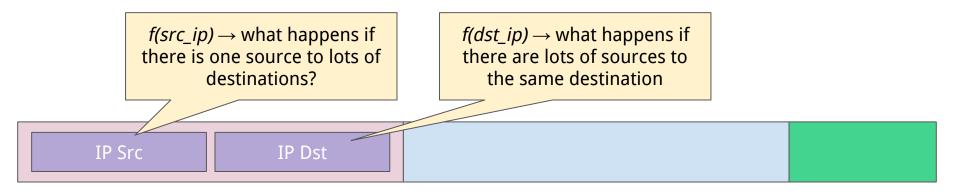


Ignores payload - does TCP care about re-ordering?

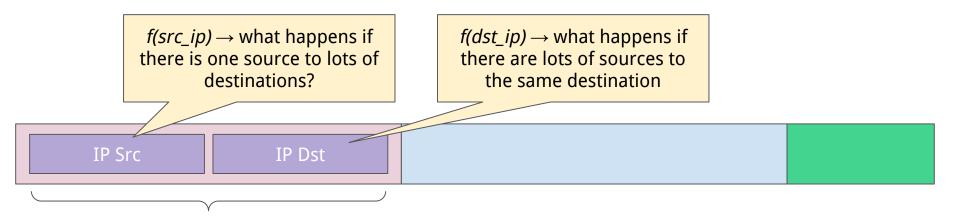
• What's a good *f*?



• What's a good *f*?

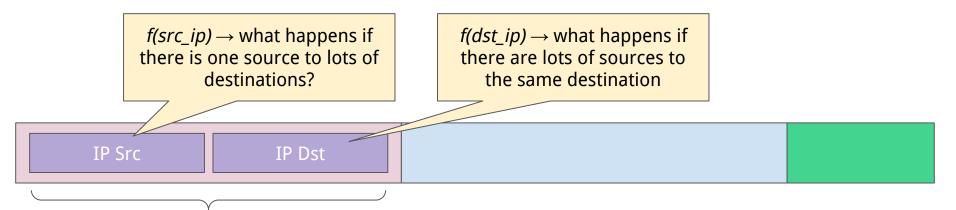


• What's a good *f*?



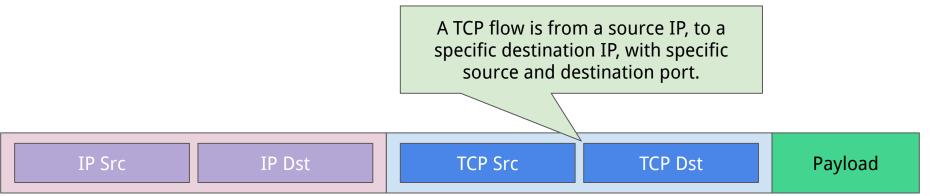
f(src_ip, dst_ip) → gives sufficient *entropy* for hashing.

• What's a good *f*?



f(src_ip, dst_ip) → gives sufficient *entropy* for hashing. What happens if there multiple elephant flows between the same <src,dst>?

• What's a good *f*?



f(*src_ip, dst_ip, src_port, dst_port*)

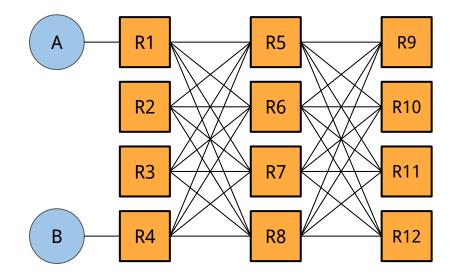
IP Src IP Dst Proto TCP Src	TCP Dst	Payload
-----------------------------	---------	---------

f(*src_ip, dst_ip, proto, src_port, dst_port*)

- This series of fields is referred to as a 5-tuple.
- Gives sufficient entropy for load-balancing whilst not resulting in re-ordering.
- We refer to this as *per-flow* load-balancing.

Questions?

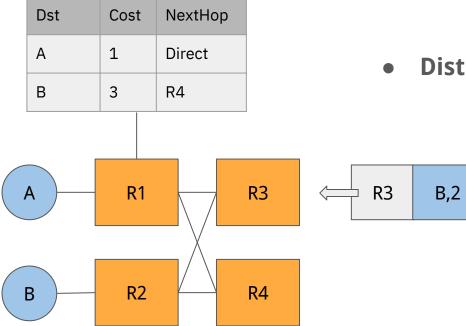
Recall: Clos Topologies



Routing in Clos Topologies

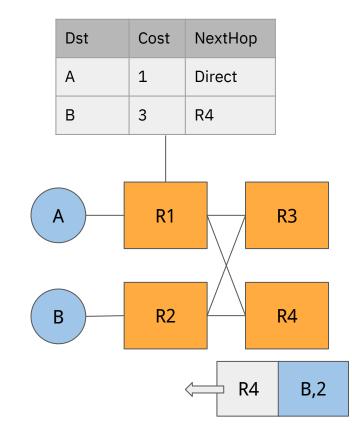
• How do we adjust our routing protocols to work in Clos topologies?

Routing in Clos Topologies - DV



• Distance-Vector

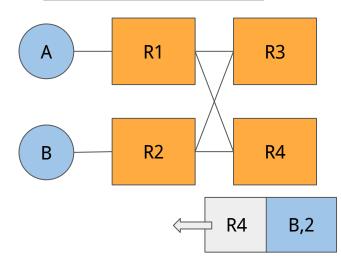
Routing in Clos Topologies - DV



- **Distance-Vector** R1 receives advertisement from R4 with cost of 2 to B (R4-R2, R2-B).
- Cost is *the same* as existing route B via R4.
- Route is not accepted!

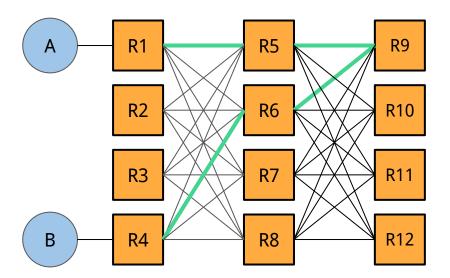
Routing in Clos Topologies - DV

Dst	Cost	NextHop
А	1	Direct
В	3	R4
	3	R3



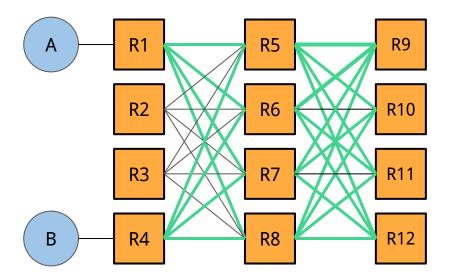
- Must extend routing table to store multiple next-hops per destination.
- Update logic if the cost is the same, then add as an additional route.
- Forwarding can then have entries to allow for ECMP.

Routing in Clos Topologies - LS



- Link State
- Recall: each node stores the entire topology graph.
- Calculates shortest path to each destination through graph.

Routing in Clos Topologies - LS



- Must extend protocol to calculate <u>all</u> shortest paths between source and destination.
- Multiple paths now programmed into the forwarding table.

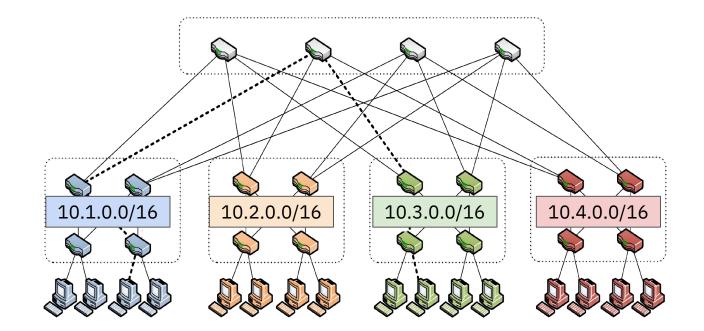
Questions?

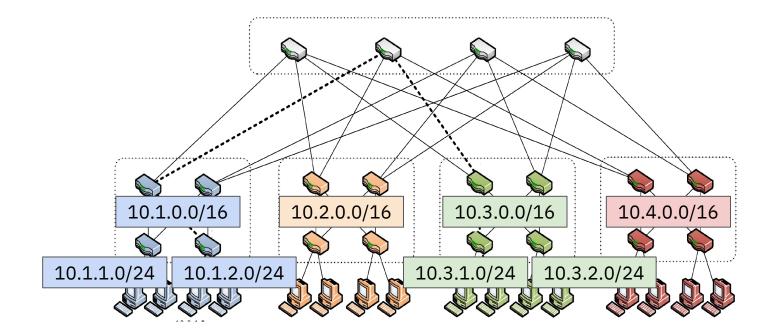
Routing in Clos - Scaling.

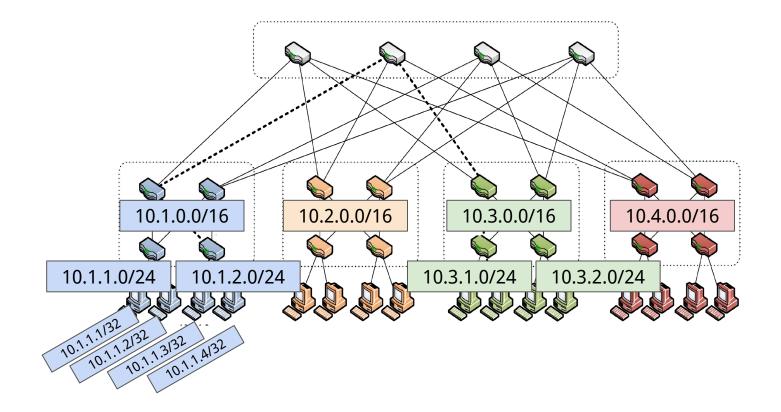
- Distance-Vector:
 - Per-destination advertisements means 100,000+ destinations being advertised.
- Link-State:
 - Many link state advertisements with 10,000+ links.
- Memory, CPU and forwarding table resources are limited on commodity switches.

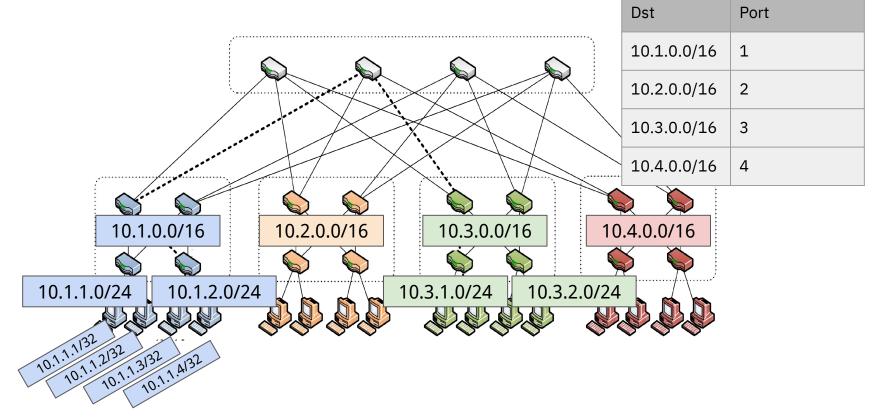
Topology-Aware Addressing and Routing

- Basic idea: the node (host) address tells us **where** in the topology it is.
- Exploits the idea that the topology is **regular**.









Topology-Aware Addressing and Routing

- Routing aggregation (summarisation) results in:
 - Fewer entries.
 - More stability.
- Updates are generally to address link or switch failures.
 - \circ $\,$ No need to advertise when a host goes away.
- Nice example of what can be achieved in a controlled network.
 - But... we can't deal with "random" addressing turning up!

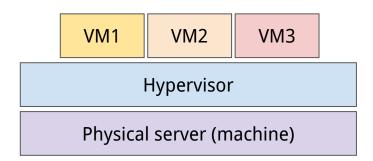
Questions?

A challenge to our datacenter routing approach...

- Traditional datacenters required servers to be installed or uninstalled to change routing requirements.
 - Machine was either there or it wasn't!
- Virtualisation (virtual machines, containers) means that hosts can move <u>often</u> and <u>quickly</u>.
- Introduces new network control-plane scaling considerations.
 - More updates.
 - More calculations.

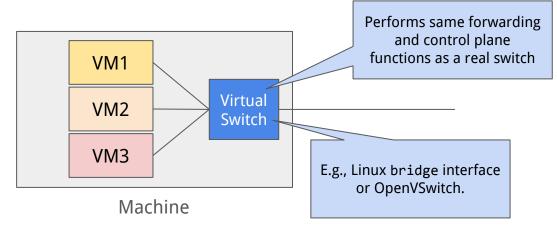
What is a virtual machine?

- A way of running a host inside another host.
- Allows for separation of environments whilst making efficient use of compute resources.
 - Allows for different administrators.
 - \circ Allows for separation for security.
- Numerous hypervisors available.
 - e.g., VMWare, KVM.



Virtual Switches

- Virtual machines need network connectivity.
- This means our routers/switches might have multiple hosts connected per port.
- We need our machines to have some form of switch.
 - A virtual switch running in software.



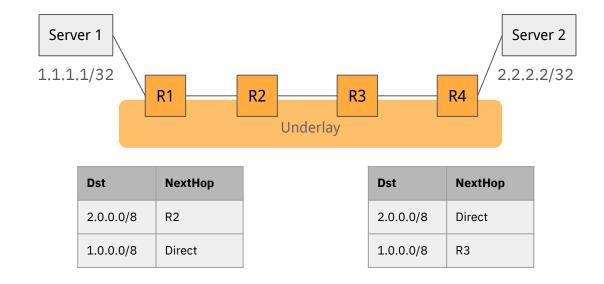
Questions?

What do virtual machines mean for our DC?

- More hosts!
- Hosts that exist independently of the number of ports on our "leaf" switches.
- We need some way to refer to, and reason about, networking with this new virtual layer.

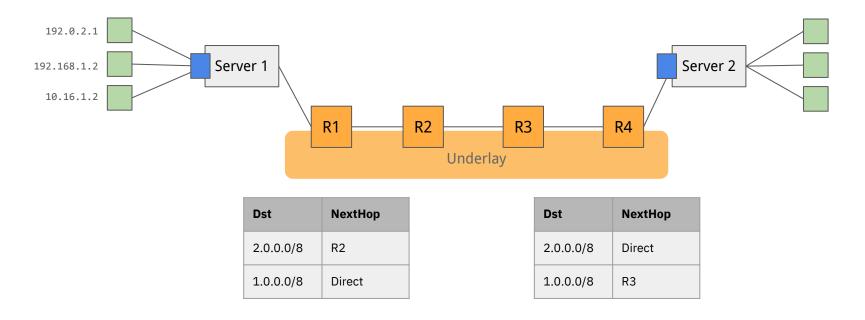
The Underlay Network

- The underlay network handles routing between physical machines.
 - We can exploit our addressing tricks to reduce scale.




Impact of Virtual Machines

- We now have new hosts that turn up into our network rapidly!
- They may not be constrained to our "scalable" addressing scheme.

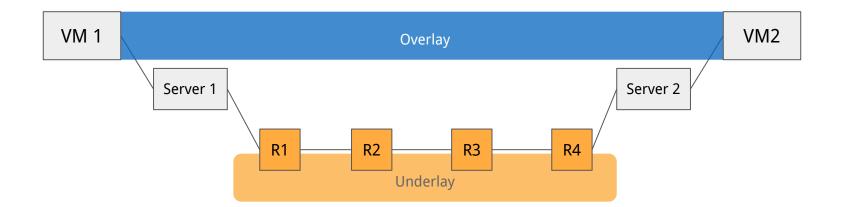


Scaling Concern

- Each virtual machine is one /32.
 - We can't necessarily guarantee that we can aggregate.
- Aggregation was our scaling trick.

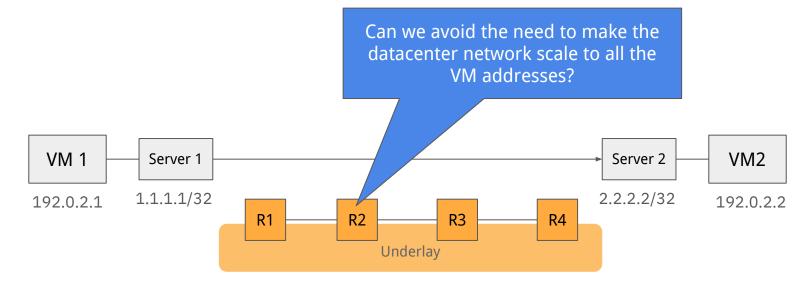


Overlay and Underlay Networks



Concept: <u>overlay</u> network – a network topology that exists on top of the physical topology.

How can we scale and support overlay networks?



Dst	NextHop
2.2.2.2/32	R2
1.1.1.1/32	Direct

Dst	NextHop
2.2.2.2/32	Direct
1.1.1.1/32	R3

Questions?

How can we scale and support overlay networks?

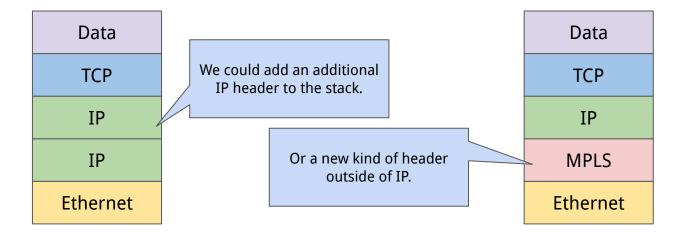
- VM1 \rightarrow VM2 is a flow that is from 192.0.2.1 to 192.0.2.2.
- With destination based forwarding we only look at the IP destination.
- Problem: The underlay network needs to understand every address in the overlay network.
 - Defining overlay networks didn't help us scale!

How can we scale and support overlay networks?

- VM1 \rightarrow VM2 is a flow that is from 192.0.2.1 to 192.0.2.2.
- With destination based forwarding we only look at the IP destination.
- Problem: The underlay network needs to understand every address in the overlay network.
 - Defining overlay networks didn't help us scale!
- Is there some way we can avoid needing to think about the VM address and rather just care about the physical machine?
 - We'd like to keep *destination-based forwarding*.

Encapsulation

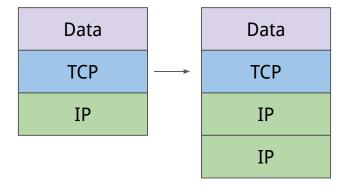
- Thus far, we have just used one header per layer.
 - One L2 (Ethernet), one L3 (IP), one L4 (TCP).
- What happens if we add additional headers into the stack?

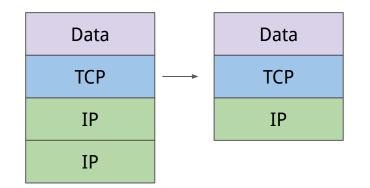


What does encapsulation allow us to do?

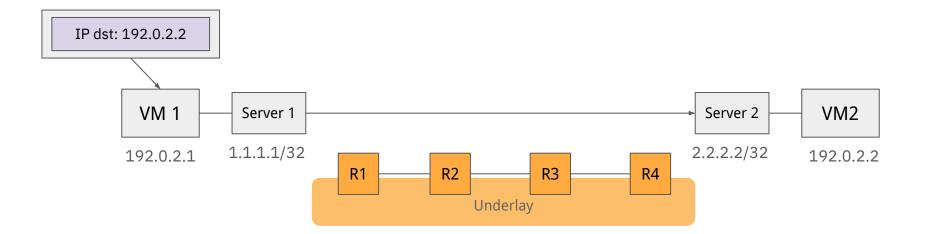
- Tell part of the network to forward based on one destination.
- At some later point in the network remove the "outer" encapsulation, and let the network forward based on the "inner" encapsulation.
- This allows us to hide some complexity from the underlay network.

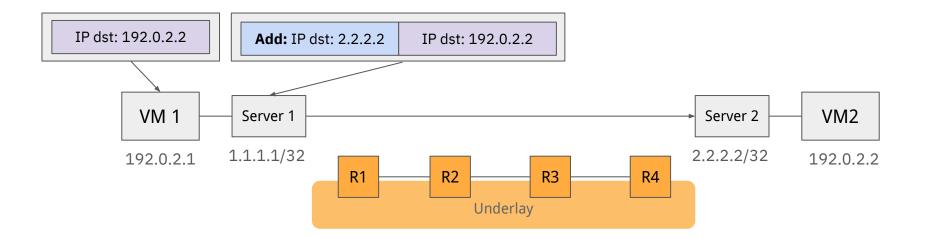
Encapsulation Actions

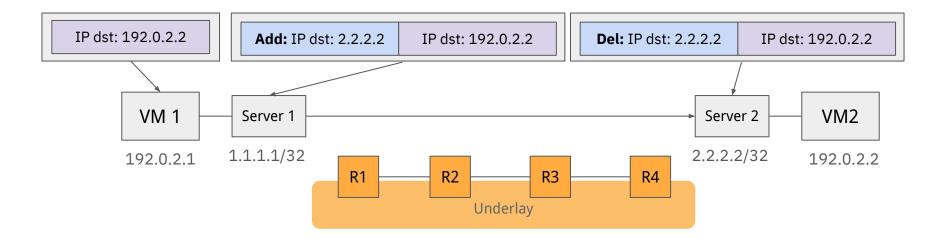


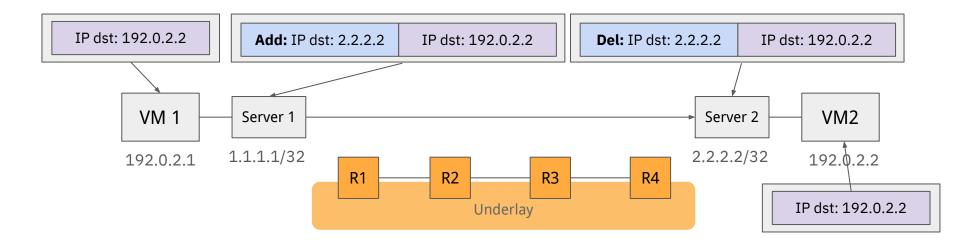


Encapsulate packet - add another header to the original headers. **Decapsulate** packet - remove a header to expose the header underneath.



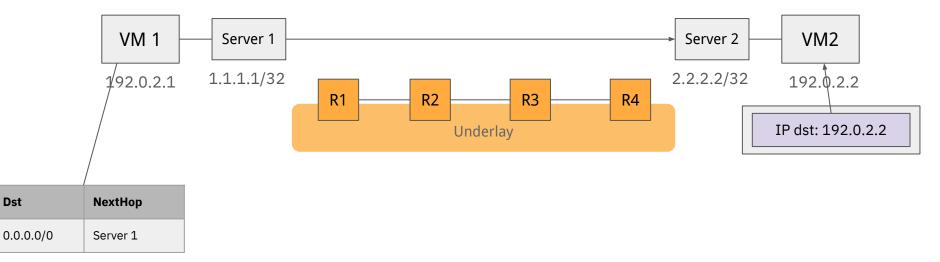






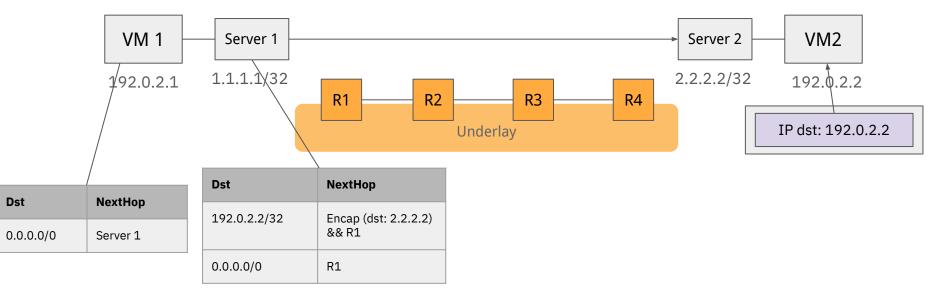
Scaling routing with encapsulation

- Encapsulation allows us to separate routing in the underlay and overlay.
- Underlay:
 - Knows only about reachability to physical machines in the datacenter (same scaling as before).
- Overlay:
 - Knows about routing to each virtual machine <u>that it needs to forward traffic to.</u>



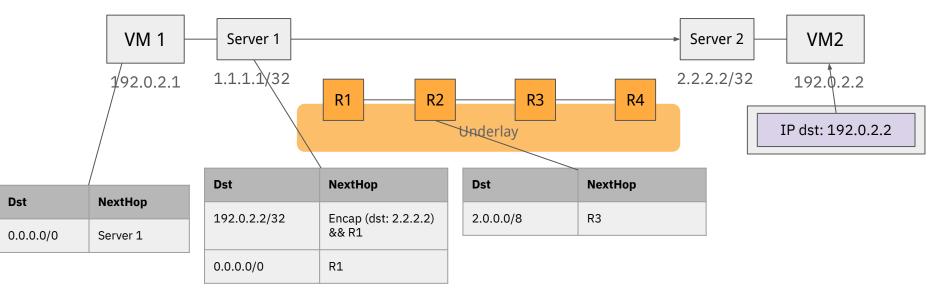
Scaling routing with encapsulation

- Encapsulation allows us to separate routing in the underlay and overlay.
- Underlay:
 - Knows only about reachability to physical machines in the datacenter (same scaling as before).
- Overlay:
 - Knows about routing to each virtual machine <u>that it needs to forward traffic to.</u>



Scaling routing with encapsulation

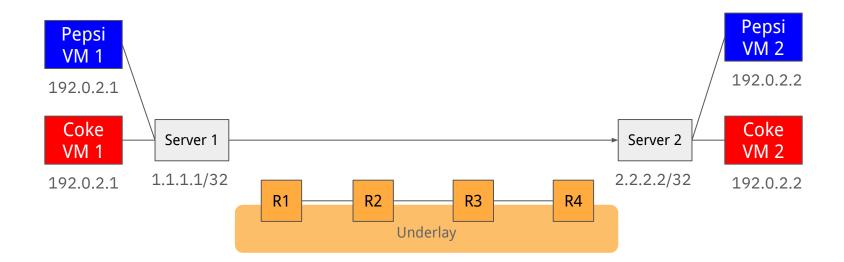
- Encapsulation allows us to separate routing in the underlay and overlay.
- Underlay:
 - Knows only about reachability to physical machines in the datacenter (same scaling as before).
- Overlay:
 - Knows about routing to each virtual machine <u>that it needs to forward traffic to.</u>



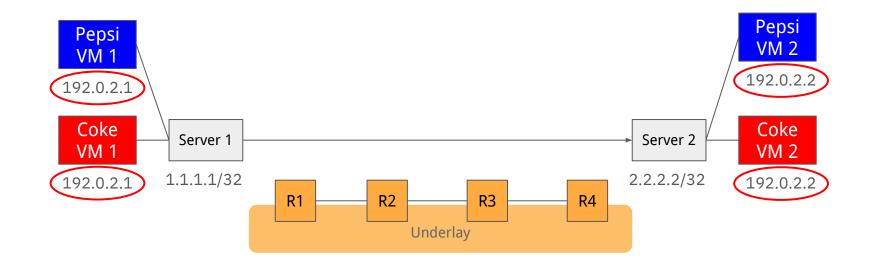
Questions?

Multi-tenancy

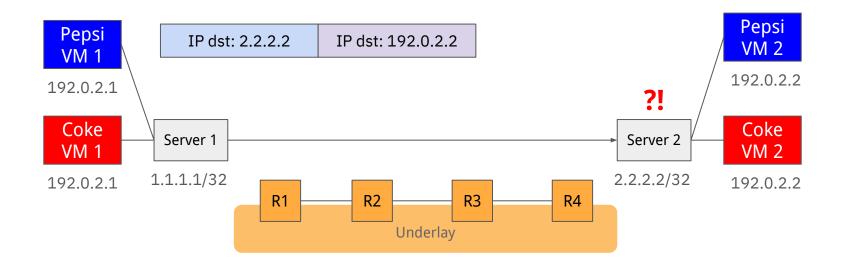
- Datacenter networks are single owner, but multi-tenant.
- This means that there can be different companies/departments running on the same infrastructure.
 - Again, allows for efficient use of resources.
- Large case: Cloud provider.
 - Many customers with their virtual machines running inside a single datacenter.
 - e.g., Azure, AWS, GCP.



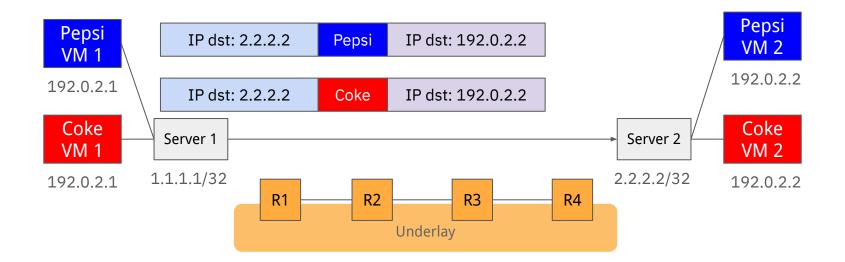
Our datacenter networks need to support multiple tenant networks - who don't coordinate with each other.



Our datacenter networks need to support multiple tenant networks - who don't coordinate with each other.



Our encapsulation just told us <u>where</u> to go - not <u>who</u> the packet was for.

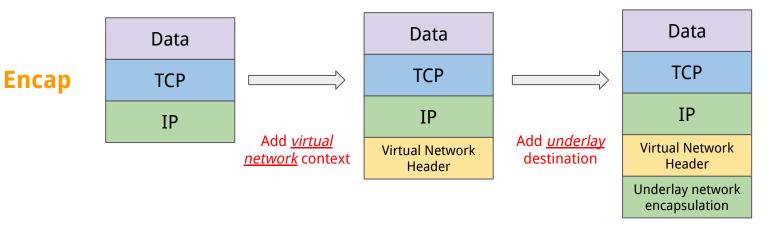


Using encapsulations that allow specification of a *virtual network ID* allows multi-tenancy.

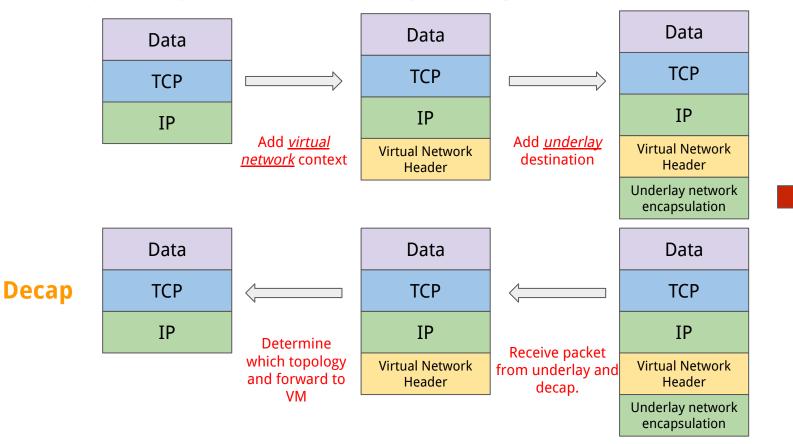
Encapsulations for Multi-Tenancy

- Carries information that isn't directly forwarding information in the packet header.
- Allows for a packet to be resolved into a specific *virtual network*.
- Each virtual network is assigned a *virtual network ID*.

Putting it together - stacking encapsulations



Putting it together - stacking encapsulations



What headers do we use?

- Traditional encapsulation for multi-tenancy in telco networks has been MPLS.
 - A specific 20-bit label that identifies a <u>service</u>.
 - Historically not encapsulated in IP (but can be!)
- Many old and new(er) options as datacenters like this have grown.
 - Most work over IP (i.e., IP is the "outer" packet header that the underlay looks at).
 - e.g., GRE, VXLAN, GENEVE...
- Don't worry about the details mainly just understand that the idea of <u>encapsulation</u> exists.

Questions?

Summary

- Datacenter networks need different treatment in routing protocols.
 Both Link State and Distance Vector.
- We can design addressing in our datacenters to improve scalability.
- As more dynamic, virtual servers arrived routing could not scale!
- We use an overlay network to separate VM-to-VM networking from server-to-server.
 - This is achieved through encapsulating packets.
- Packet encapsulation also allows us to separate different tenants in a datacenter.